

# ROSSKOPF +PARTNER

## Shaping Inspiration










PRODUCT LIST lavanto® 2016

Form Parts





## Contents

	PRELIMINARY INFORMATION	4-5
General Information	PRODUCT LIST FORM PARTS	
	Colour Group Overview Avonite®	8
Sinks	lavanto® Sinks made of Solid Surface Material	12-18
	lavanto® Cast Sinks made of Solid Surface Material	19-20
	EDGE SINKS® Basins	21-23
Bowls	lavanto® Bowls made of Solid Surface Material	26-40
	lavanto® Cast Bowls made of Solid Surface Material	41
	lavanto® Top-mount Basin with Pedestal	42-44
Medical Bowls	lavanto® Medical Bowls and Bathtubs	
and Bathtubs	made of Solid Surface Material	48-49
Shower Trays	lavanto® Shower Trays made of	
	Solid Surface Material	52-53
Accessories	Accessories Sinks	55
	Accessories Shower Trays	55
	COLOUR CHART	
	Solid Surface Material Avonite®	58-61
	GENERAL INFORMATION	
	Delivery Conditions	64
	Warranty – lavanto®	65
	Instructions for Use – lavanto®	65



### The Best Tools for the Best Results.

For perfect planning, you need to have all the crucial information available in a clear format.

Therefore, we bundled and structured all the information and facts you need as well as useful tools and useful Information for you in this Product List.

To allow you to have the maximum benefit from the information, we will explain the structure at the beginning of this document.

### **Material and Form Parts Assortment**

This Product List has one focal point: our entire assortment of form parts for kitchens, bathrooms and other areas (pages 12-53).

### Information on Ordering and Delivery, Terms and Conditions

At the end of this document, we have summarized important information about our ordering and delivery process as well as our general delivery conditions for you (page 64). Depending on the material, please note that there may be individual differences in some aspects.

#### Let's talk with each other!

If you have any unanswered questions about this product list, or if you need more personal support, our team in the office and our field staff are always pleased to assist you at any time.

#### In this regard:

We look forward to a good partnership!



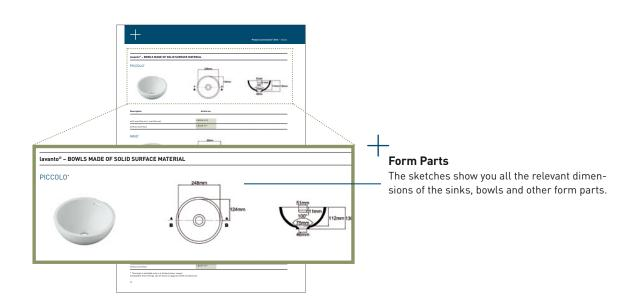


-Helmut Rosskopf, Founder and CEO of Rosskopf + Partner in a conversation with an employee.



### **Colour Overview Form Parts**

You can determine the availability of individual colour tones at the beginning of the chapters on page 8.









## Solid Surface Material – Colour Group Overview Avonite® Form Parts

Colour Group	Colour No.	Colour Name	Colour Group	Colour No.	Colour Name
COLUDG	E4 000/	Company	STRUCTURED	F1-7810	Malt
SOLIDS	F1-8026 F1-8090	Super White Snowfall	SIRUCIURED	F1-7810 F1-7820	Star Shine
	F1-8070	Polaris		F1-7826	Signal
	F1-0230	Potalis		F1-7830	Bronze
	F1-8010	Bone		F1-7636	Alpine Shimmer
	F1-8024	Crème		F1-9010	Stormy Gray
	F1-8064	Ice White		F1-9020	Black Lava
	F1-8066	Porcelain		F1-9036	Sandstorm
	F1-8106	lvory		F1-9037	High Desert
	F1-8240	Eclipse		F1-9065	Artica
	F1-8252	Orange Zest		F1-9105	Aspen
	F1-8254	Green Apple		F1-9117	Kokoura
	F1-8258	Antique Blue		F1-9125	Black Coral
	F1-8260	Rain		F1-9137	Casablanca
	F1-8262	Vino		F1-9144	Palermo
	F1-8264	Crimson			
	F1-8266	Fondant		F1-7711	Jurassic
	F1-8268	Mango		F1-7735	Dark Roast
	F1-8272	Café au Lait		F1-7921	Boardwalk
	F1-8274	Sugar Cane		F1-7931	Cliffside
	F1-8276	Brume			
	F1-8278	Clay		F1-7501	Moon Crystal
	F1-8280	Smoke		F1-7502	Avalanche
	F1-8282	Carbon		F1-7503	Morning Tundra
	F1-8284	Azul		F1-7555	Icecap
	F1-8286	Cardamom		F1-7556	Shark Skin
	F1-8288	Putty		F1-7557	Hazelnut
	F1-8290	Plumbic			
	F1-8292	Cloud			

Form Parts in the Studio Collection by request.



### Notes:

### Collection

The Rosskopf + Partner Collection is particularly tuned to the requirements of our customers and are specially marked (colour name) in our overview. These colours are continually available in stock so that we can provide you with improved production and delivery times.

Dark and matte colours show dust and dirt more easily than light and textured colours. Therefore, they require more frequent cleaning.



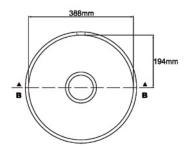


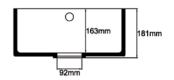




### ISE0





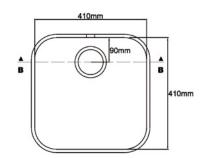


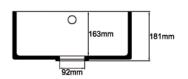
#### Description Article no.

with overflow incl. overflow set	LS388C-H-0	
without overflow	LS388C-H-1	

### CALDO





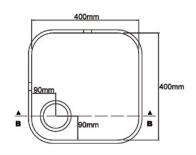


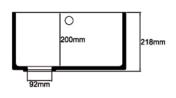
### Description Article no.

with overflow incl. overflow set	LS410C-H-0	
without overflow	LS410C-H-1	

### VICO





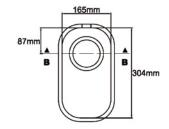


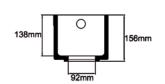
### Description Article no.

with overflow incl. overflow set	LS400C-H-0	
without overflow	LS400C-H-1	

### ORTA





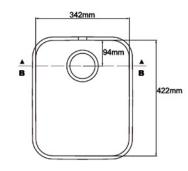


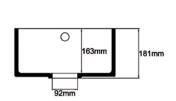
Description Article no.

with overflow incl. overflow set	LS304C-H-0
without overflow	LS304C-H-1

### **FONDI**





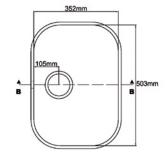


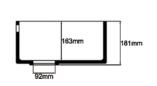
Description Article no.

with overflow incl. overflow set	LS422C-H-0	
without overflow	LS422C-H-1	

### **GARDA**







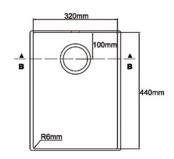
Description Article no.

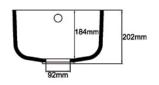
with overflow incl. overflow set	LS503C-H-0
without overflow	LS503C-H-1



### MUTA 320-440\*





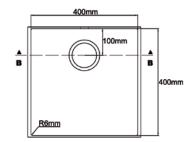


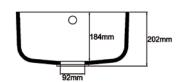
#### Description Article no.

with overflow incl. overflow set	LS320-440C-H-0	
without overflow	LS320-440C-H-1	

### MUTA 400-400\*





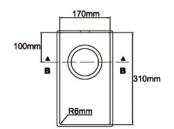


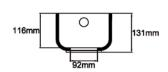
#### Description Article no.

with overflow incl. overflow set	LS400-400C-H-0	
without overflow	LS400-400C-H-1	

### PIANI 170-310\*





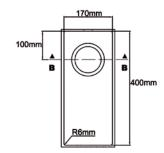


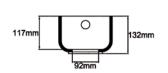
with overflow incl. overflow set	LS170-310C-H-0
without overflow	LS170-310C-H-1

<sup>\*</sup> This sink is available only in a limited colour range! Compatible drain fittings can be found on page 55 under Accessories.

### PIANI 170-400\*





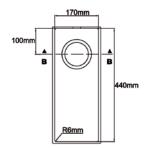


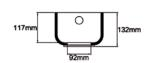
#### Description Article no.

with overflow incl. overflow set	LS170-400C-H-0
without overflow	LS170-400C-H-1

### PIANI 170-440\*



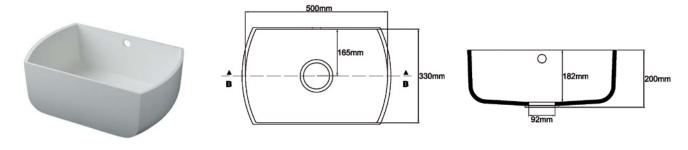




#### Description Article no.

with overflow incl. overflow set	LS170-440C-H-0	
without overflow	LS170-440C-H-1	

### ARIE 500-330\*



Description	Article no.
Description	Al ticle lio.

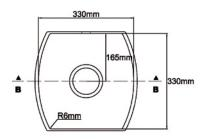
with overflow incl. overflow set	LS500-330C-H-0
without overflow	LS500-330C-H-1

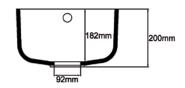
<sup>\*</sup> This sink is available only in a limited colour range! Compatible drain fittings can be found on page 55 under Accessories.



### ARIE 330-330\*







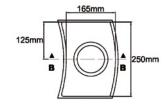
#### Description Article no.

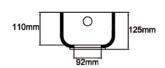
with overflow incl. overflow set	LS330-330C-H-0	
without overflow	LS330-330C-H-1	

### NEVES 165-250\*

Please indicate whether this sink is to be installed with fittings on the left or right side.







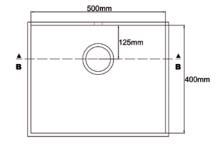
#### Description Article no.

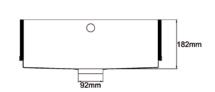
with overflow incl. overflow set	LS165-250C-H-0	
without overflow	LS165-250C-H-1	

### IDRO 500-400

Sink with stainless steel bottom







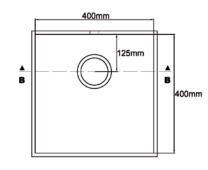
with overflow incl. overflow set	LS500-400I-H-0
without overflow	LS500-400I-H-1

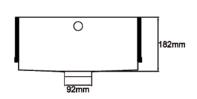
<sup>\*</sup> This sink is available only in a limited colour range! Compatible drain fittings can be found on page 55 under Accessories.

### IDRO 400-400

Sink with stainless steel bottom







#### Description

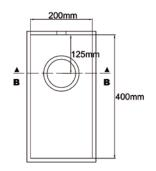
#### Article no.

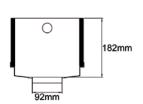
with overflow incl. overflow set	LS400-400I-H-0
without overflow	LS400-400I-H-1

### IDRO 200-400

Sink with stainless steel bottom







#### Description

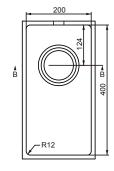
Article no.

with overflow incl. overflow set	LS200-400I-H-0
without overflow	LS200-400I-H-1

### IDRO SOFT 200-400

Sink with stainless steel bottom, Radius of the inner corners 12 mm  $\,$ 







### Description

### Article no.

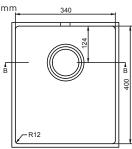
with overflow incl. overflow set	LS200-400I-S-H-0
without overflow	LS200-400I-S-H-1



### IDRO SOFT 340-400

Sink with stainless steel bottom, Radius of the inner corners 12 mm







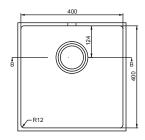
#### Description Article no.

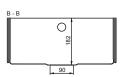
with overflow incl. overflow set	LS340-400I-S-H-0	
without overflow	LS340-400I-S-H-1	

### IDRO SOFT 400-400

Sink with stainless steel bottom, Radius of the inner corners 12 mm  $\,$ 







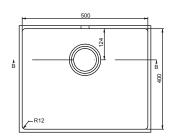
#### Description Article no.

with overflow incl. overflow set	LS400-400I-S-H-0	
without overflow	LS400-400I-S-H-1	

### IDRO SOFT 500-400

Sink with stainless steel bottom, Radius of the inner corners 12 mm





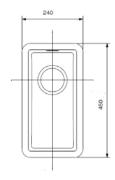


### Description Article no.

with overflow incl. overflow set	LS500-400I-S-H-0	
without overflow	LS500-400I-S-H-1	

### VARRO\*







Description

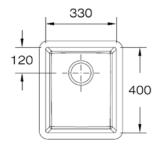
Article no.

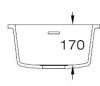
with overflow

LS190-400A-0

### VISOLO\*







Description

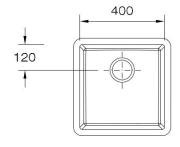
Article no.

with overflow

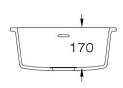
LS330-400A-0

### PELMO\*









with overflow

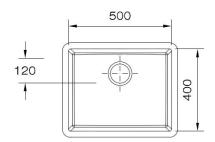
LS400-400A-0

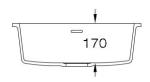
<sup>\*</sup> This sink is available only in colour F1-8256 Polaris! Compatible drain fittings can be found on page 55 under Accessories.



### LIVRIO\*







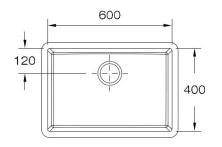
Description Article no.

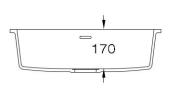
with overflow

LS500-400A-0

### ZENARI\*







Description Article no.

with overflow

LS600-400A-0

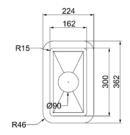
<sup>\*</sup> This sink is available only in colour F1-8256 Polaris! Compatible drain fittings can be found on page 55 under Accessories.

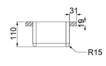
### EDGE SINKS® - STAINLESS STEEL SINKS that can be integrated seamlessly



### **PRFE 100**







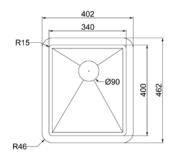
Description Article no.

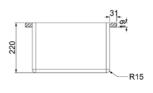
inside dimension:  $162 \times 300 \times 110 \text{ mm}$  without overflow

PRFE100

### PRFE 200







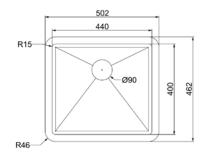
Description Article no.

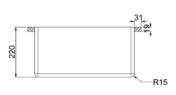
inside dimension: 340 x 400 x 220 mm with overflow

PRFE200

### **PRFE 280**







Description Article no.

inside dimension: 440 x 400 x 220 mm with overflow

PRFE280

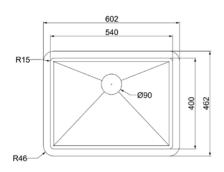


### EDGE SINKS® - STAINLESS STEEL SINKS that can be integrated seamlessly



### **PRFE 300**







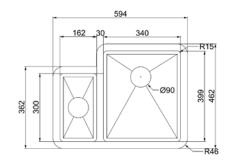
Description Article no.

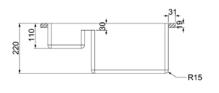
inside dimension:  $540 \times 400 \times 220 \text{ mm}$  with overflow

PRFE300

### PRFE 350L







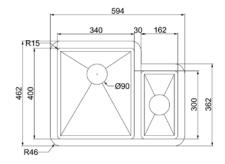
Description Article no.

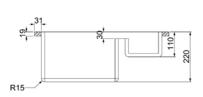
inside dimension:  $532 \times 400 \times 220/110 \text{ mm}$  with overflow

PRFE350L

### PRFE 350R







Description Article no.

inside dimension:  $532 \times 400 \times 220/110 \text{ mm}$  with overflow

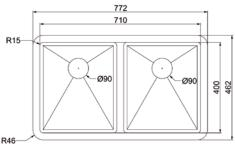
PRFE350R

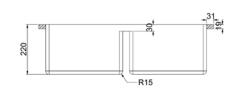
### EDGE SINKS® - STAINLESS STEEL SINKS that can be integrated seamlessly



### PRFE 400







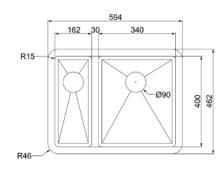
Description Article no.

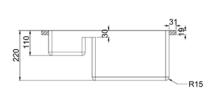
inside dimension: 710 x 400 x 220 mm with overflow

PRFE400

### **PRFE 500**







Description Article no.

inside dimension:  $532 \times 400 \times 220 \text{ mm}$  with overflow

PRFE500

### **ACCESSORIES EDGE SINKS®**

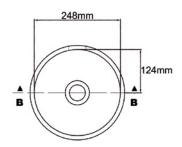
Description	Article no.
COMO24	COM024
Drain and overflow set (single basin)	
COM025	COM025
Drain and overflow set (double basin)	
C0M028	COM028
Drain and overflow set (for the installation of a PRFE100	
in conjunction with another Edge Sinks® basin)	
COM018	COM018
Drain and overflow set with twist excenter (single basin)	
COM019	COM019
Drain and overflow set with twist excenter (double basin)	

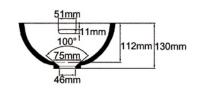




### PICCOLO\*





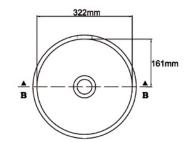


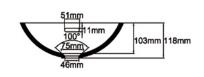
#### Description Article no.

with overflow incl. overflow set	LB248-H-0	
without overflow	LB248-H-1	

### NINO\*





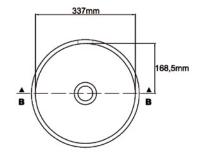


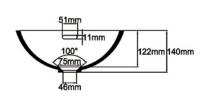
#### Description Article no.

with overflow incl. overflow set	LB322-H-0	
without overflow	LB322-H-1	

### FONTE\*





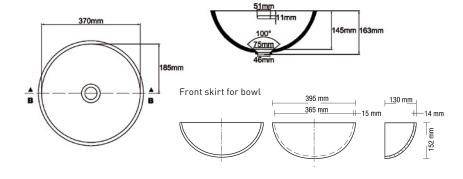


with overflow incl. overflow set	LB337-H-0	
without overflow	LB337-H-1	

<sup>\*</sup> This bowl is available only in a limited colour range! Compatible drain fittings can be found on page 55 under Accessories.

### ROTONDO\*





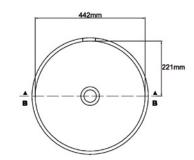
#### Description

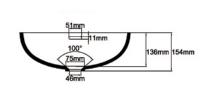
with overflow incl. overflow set	LB370-H-0
without overflow	LB370-H-1
Front skirt for bowl	LB370-H-30

Article no.

### TERRA\*







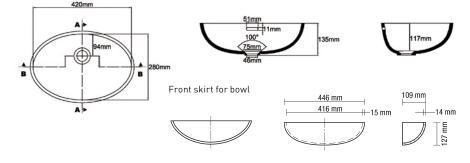
#### Description

#### Article no.

with overflow incl. overflow set	LB442-H-0
without overflow	LB442-H-1

### COMO\*





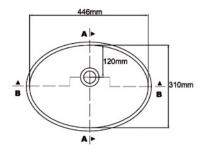
with overflow incl. overflow set	LB420-H-0
without overflow	LB420-H-1
Front skirt for bowl	LB420-H-30

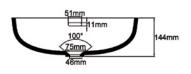
<sup>\*</sup> This bowl is available only in a limited colour range! Compatible drain fittings can be found on page 55 under Accessories.



### QUANTO\*







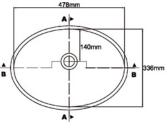


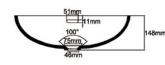
#### Description Article no.

with overflow incl. overflow set	LB446-H-0	
without overflow	LB446-H-1	

### UNO\*









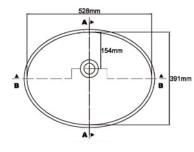
40111111		
i .		
Front skirt for bowl	515 mm 489 mm H—13 mm	143 mm 
		 144 mm

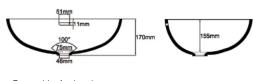
### Description Article no.

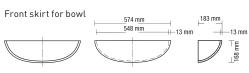
with overflow incl. overflow set	LB478-H-0
without overflow	LB478-H-1
Front skirt for bowl	LB478-H-30

### **GRANDE**\*







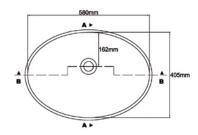


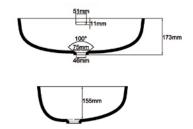
with overflow incl. overflow set	LB528-H-0	
without overflow	LB528-H-1	
Front skirt for bowl	LB528-H-30	

<sup>\*</sup> This bowl is available only in a limited colour range! Compatible drain fittings can be found on page 55 under Accessories.

### LANDRO\*







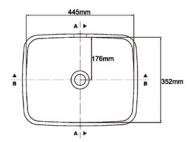
#### Description

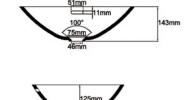
#### Article no.

with overflow incl. overflow set	LB580-H-0
without overflow	LB580-H-1

### VIVO\*







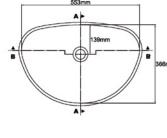
### Description

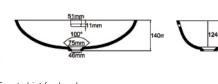
#### Article no.

with overflow incl. overflow set	LB445-H-0
without overflow	LB445-H-1

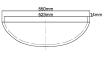
### VERO\*













### Description

#### Article no.

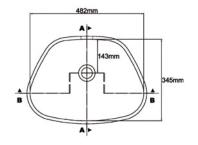
with overflow incl. overflow set	LB553-H-0	
without overflow	LB553-H-1	
Front skirt for bowl	LB553-H-30	

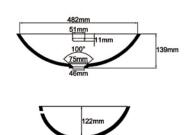
<sup>\*</sup> This bowl is available only in a limited colour range! Compatible drain fittings can be found on page 55 under Accessories.



### DELTA\*





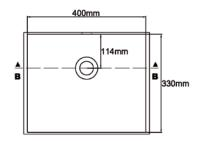


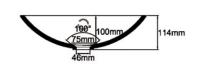
#### Description Article no.

with overflow incl. overflow set	LB482-H-0	
without overflow	LB482-H-1	

### ARCO 400-330



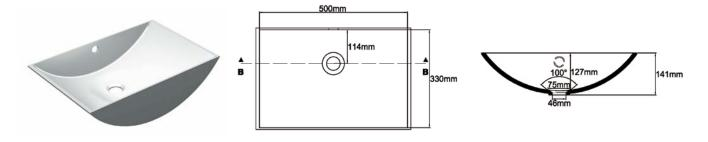




#### Description Article no.

with overflow incl. overflow set	LB400-330-H-0	
without overflow	LB400-330-H-1	

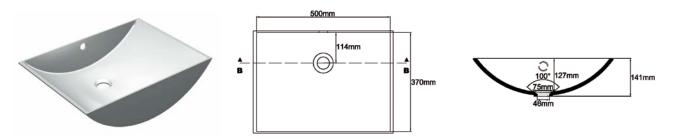
### ARCO 500-330



with overflow incl. overflow set	LB500-330-H-0
without overflow	LB500-330-H-1

<sup>\*</sup> This bowl is available only in a limited colour range! Compatible drain fittings can be found on page 55 under Accessories.

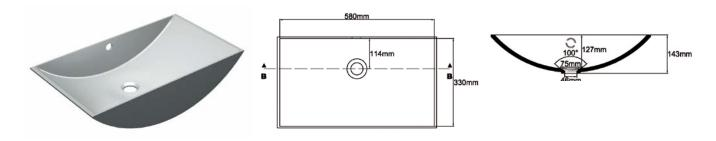
### ARCO 500-370



Description Article no.

with overflow incl. overflow set	LB500-370-H-0
without overflow	LB500-370-H-1

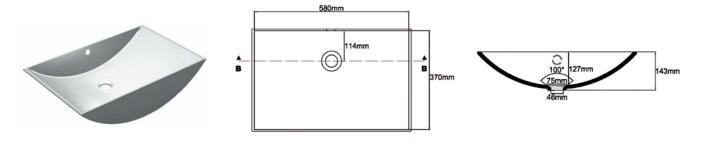
### ARCO 580-330



Description Article no.

with overflow incl. overflow set	LB580-330-H-0	
without overflow	LB580-330-H-1	

### ARCO 580-370



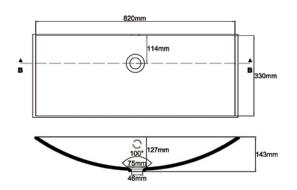
Description Article no.

with overflow incl. overflow set	LB580-370-H-0
without overflow	LB580-370-H-1



### ARCO 820-330



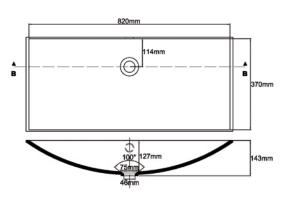


#### Description Article no.

with overflow incl. overflow set	LB820-330-H-0	
without overflow	LB820-330-H-1	

### ARCO 820-370



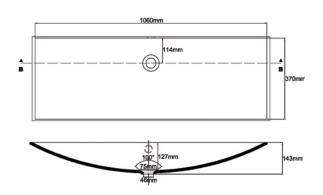


### Description Article no.

with overflow incl. overflow set	LB820-370-H-0	
without overflow	LB820-370-H-1	

### ARCO 1060-330



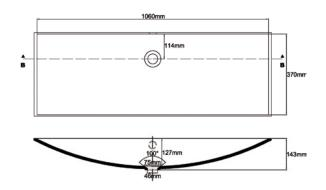


### Description Article no.

with overflow incl. overflow set	LB1060-330-H-0	
without overflow	LB1060-330-H-1	

### ARCO 1060-370



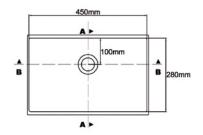


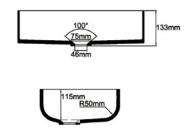
#### Description Article no.

with overflow incl. overflow set	LB1060-370-H-0	
without overflow	LB1060-370-H-1	

### FRESCO 450-280\*





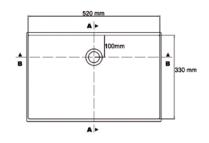


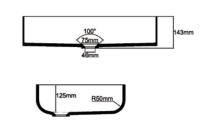
#### Description Article no.

with overflow incl. overflow set	LB450-280-H-0	
without overflow	LB450-280-H-1	

### FRESCO 520-330\*







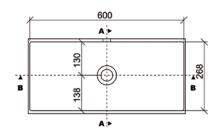
with overflow incl. overflow set	LB520-330-H-0
without overflow	LB520-330-H-1

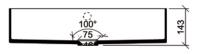
<sup>\*</sup> This bowl is available only in a limited colour range! Compatible drain fittings can be found on page 55 under Accessories.



### FRESCO 600-265\*







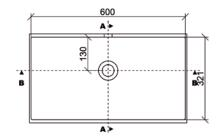


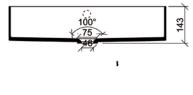
#### Description Article no.

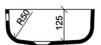
with overflow incl. overflow set	LB600-265-H-0
without overflow	LB600-265-H-1

### FRESCO 600-320\*







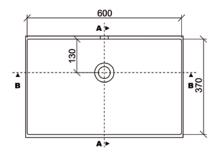


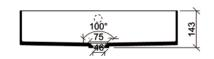
#### Description Article no.

with overflow incl. overflow set	LB600-320-H-0	
without overflow	LB600-320-H-1	

### FRESCO 600-370\*





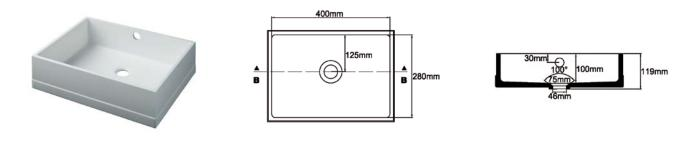




with overflow incl. overflow set	LB600-370-H-0
without overflow	LB600-370-H-1

<sup>\*</sup> This bowl is available only in a limited colour range! Compatible drain fittings can be found on page 55 under Accessories.

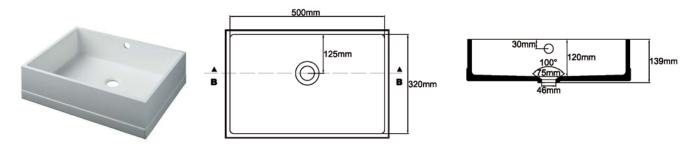
### AVERNO 400-280



Description Article no.

with overflow incl. overflow set	LBR400-280-H-0
without overflow	LBR400-280-H-1

### TENNO 500-320



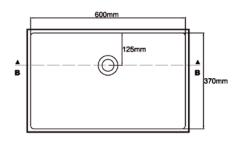
Description	Article no.

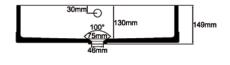
with overflow incl. overflow set	LBR500-320-H-0	
without overflow	LBR500-320-H-1	



### BARREA 600-370





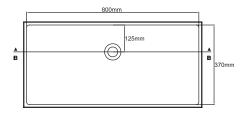


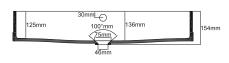
#### Description Article no.

with overflow incl. overflow set	LBR600-370-H-0
without overflow	LBR600-370-H-1

### BARREA 800-370





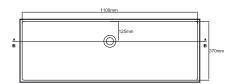


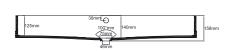
### Description Article no.

with overflow incl. overflow set	LBR800-370-H-0	
without overflow	LBR800-370-H-1	

### BARREA 1100-370





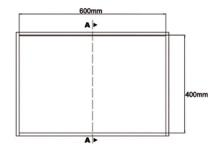


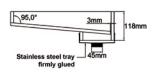
### Description Article no.

with overflow incl. overflow set	LBR1100-370-H-0	
without overflow	LBR1100-370-H-0	

#### SCINDO 600-400







#### Description

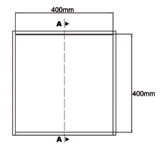
#### Article no.

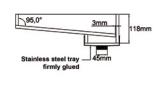
Slot drain with stainless steel trough firmly glued, without overflow

LB600-400S-H-1

#### SCINDO 400-400







#### Description

#### Article no.

Slot drain with stainless steel trough firmly glued, without overflow

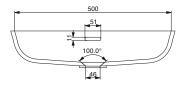
LB400-400S-H-1



#### LOMO 500-320\*







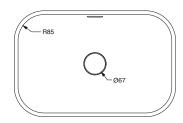
#### Description Article no.

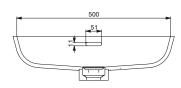
with overflow incl. overflow set	LB500-320-A-0	
without overflow	LB500-320-A-1	

#### LOMO PUSH-PUSH 500-320\*

includes drain made of solid surface material with push-push-automatic





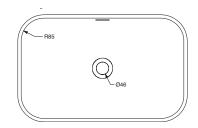


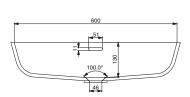
#### Description Article no.

with overflow incl. overflow set	LBP500-320-A-0	
without overflow, with permanent drain valve	LBP500-320-A-1	

#### LOMO 600-370\*







#### Description Article no.

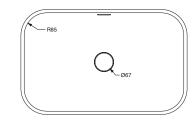
with overflow incl. overflow set	LB600-370-A-0
without overflow	LB600-370-A-1

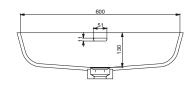
<sup>\*</sup> This bowl is available only in a limited colour range! Compatible drain fittings can be found on page 55 under Accessories.

#### LOMO PUSH-PUSH 600-370\*

includes drain made of solid surface material with push-push-automatic





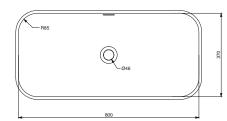


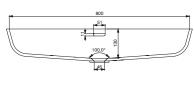
Description Article no.

with overflow incl. overflow set	LBP600-370-A-0
without overflow, with permanent drain valve	LBP600-370-A-1

#### LOMO 800-370\*







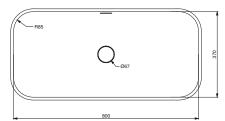
Description Article no.

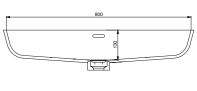
with overflow incl. overflow set	LB800-370-A-0	
without overflow	LB800-370-A-1	

#### LOMO PUSH-PUSH 800-370\*

includes drain made of solid surface material with push-push-automatic







#### Description Article no.

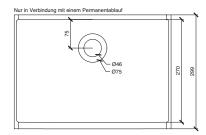
with overflow incl. overflow set	LBP800-370-A-0	
without overflow, with permanent drain valve	LBP800-370-A-1	

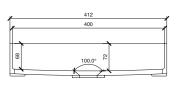
<sup>\*</sup> This bowl is available only in a limited colour range! Compatible drain fittings can be found on page 55 under Accessories.



#### CINELLO 400-270\*







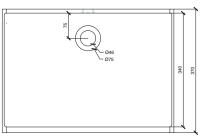
Description Article no.

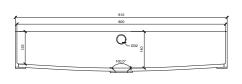
LB400-270-A-0 without overflow

#### CINELLO 500-340\*

basic module





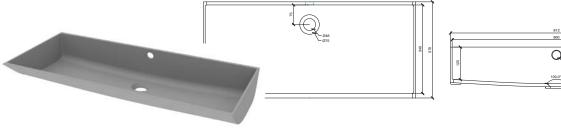


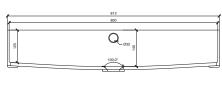
Description Article no.

with overflow incl. overflow set	LB500-340-A-0	
without overflow	LB500-340-A-1	

#### CINELLO EXTENSION\*

up to 800 mm





Description Article no.

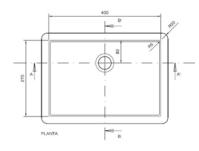
Any desired width up to 800 mm is possible. An additional charge will be simply calculated independent of the selected width.

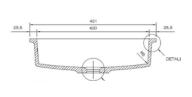
LB500-340-A-0-**AUFPREIS** 

<sup>\*</sup> This bowl is available only in a limited colour range! Compatible drain fittings can be found on page 55 under Accessories.

#### BRENTA\*







Description

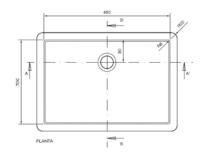
Article no.

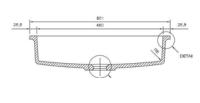
with overflow

LB400-270A-0

#### ARNO\*







Description

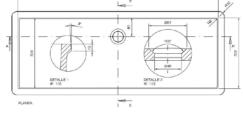
Article no.

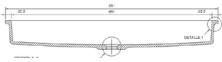
with overflow

LB450-300A-0

#### TANARO\*







#### Description

Article no.

with overflow

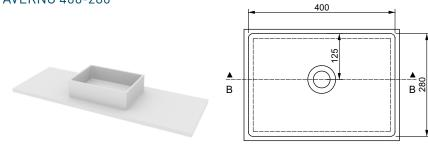
LB850-300A-0

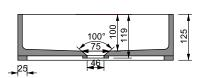
<sup>\*</sup> This bowl is available only in colour F1-8256 Polaris! Compatible drain fittings can be found on page 55 under Accessories.



#### lavanto® - TOP-MOUNT BASINS WITH PEDESTAL

# AVERNO 400-280\*





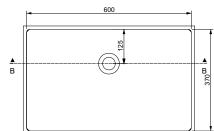
Description Article no.

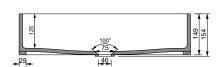
Top-mount basin with pedestal (delivery without base plate and without overflow cut-out)

LBR400-280-A-H-1

#### BARREA 600-370\*





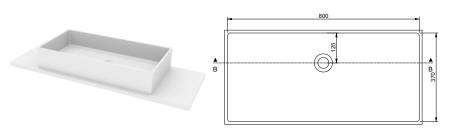


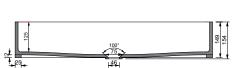
Description Article no.

Top-mount basin with pedestal (delivery without base plate and without overflow cut-out)

LBR600-370-A-H-1

#### BARREA 800-370\*





Description Article no.

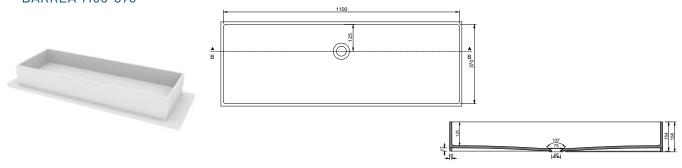
Top-mount basin with pedestal (delivery without base plate and without overflow cut-out)

LBR800-370-A-H-1

<sup>\*</sup> All top-mount basins are available in the colours F1-8256 Polaris, F1-8026 Super White and F1-8090 Snowfall. Compatible drain fittings can be found on page 55 under Accessories.

#### lavanto® - TOP-MOUNT BASINS WITH PEDESTAL

#### BARREA 1100-370\*



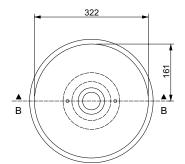
Description Article no.

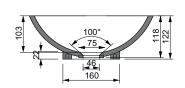
Top-mount basin with pedestal (delivery without base plate and without overflow cut-out)

LBR1100-370-A-H-1

#### NINO 332\*







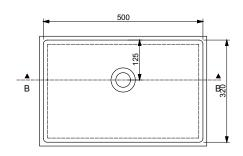
Description Article no.

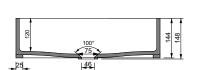
Top-mount basin with pedestal (delivery without base plate and without overflow cut-out)

LB322-A-H-1

#### TENNO 500-320\*







Description Article no.

Top-mount basin with pedestal (delivery without base plate and without overflow cut-out)

LBR500-320-A-H-1

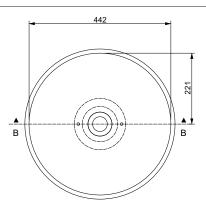
<sup>\*</sup> All top-mount basins are available in the colours F1-8256 Polaris, F1-8026 Super White and F1-8090 Snowfall. Compatible drain fittings can be found on page 55 under Accessories.

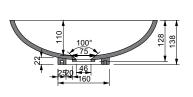


#### lavanto® - TOP-MOUNT BASINS WITH PEDESTAL

#### **TERRA 442\***







Description

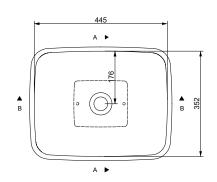
Article no.

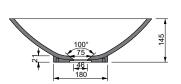
Top-mount basin with pedestal (delivery without base plate and without overflow cut-out)

LB442-A-H-1

#### VIVO 445\*







Description

Article no.

Top-mount basin with pedestal (delivery without base plate and without overflow cut-out)

LB445-A-H-1

<sup>\*</sup> All top-mount basins are available in the colours F1-8256 Polaris, F1-8026 Super White and F1-8090 Snowfall. Compatible drain fittings can be found on page 55 under Accessories.

NOTES		







PRODUCT LIST lavanto® 2016

# Medical Basins and Tubs

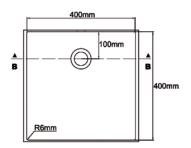


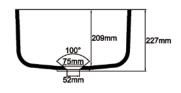
#### lavanto® - MEDICAL BASINS AND TUBS

#### MADE OF SOLID SURFACE MATERIAL

#### NEMI\*







Description

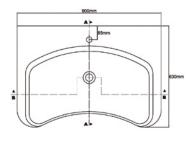
Article no.

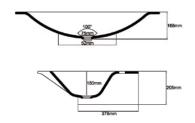
without overflow

LB400-H-1

## MEDICO\*







Medico is also available in the size 900 x 524 mm without armature hole cut-out

Description Article no.

without overflow with special console

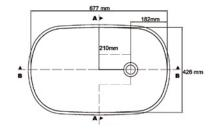
LB900-H-1

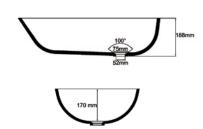
<sup>\*</sup> This bowl is available only in a limited colour range!

#### lavanto® - MEDICAL BASINS AND TUBS MADE OF SOLID SURFACE MATERIAL

#### BAMBINO A\*







Description

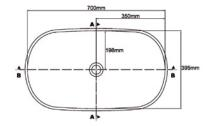
Article no.

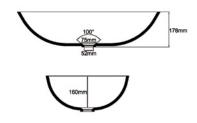
without overflow

LB677-H-1

#### BAMBINO B\*







Description

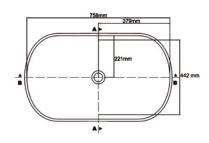
Article no.

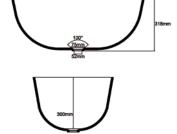
without overflow

LB700-H-1

#### BAMBINO C\*







Description

Article no.

without overflow

LB758-H-1

<sup>\*</sup> This bowl is available only in a limited colour range!

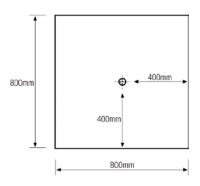




#### lavanto® - SHOWER TRAYS MADE OF SOLID SURFACE MATERIAL

#### DOCCA 800-800





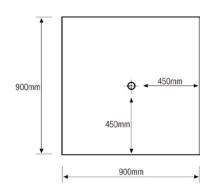
Description

Article no.

LST800-800-H
Frame extension up to 895 x 895
LST800-800S-H

#### DOCCA 900-900





Description

Article no.

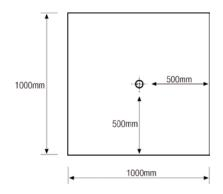
LST900-900-H

Frame extension up to 995 x 995

LST900-900S-H

#### DOCCA 1000-1000





#### Description

Article no.

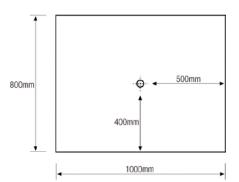
	LST1000-1000-H	
Frame extension up to 1095 x1095	LST1000-1000S-H	

The shower trays made of the solid surface material Avonite® are available in a material thickness of 9 mm. They can be delivered in the colours F1-8256 Polaris and F1-8026 Super White. By request, the DOCCA series can be fabricated in the Avonite® colours that are only available in a thickness of 12 mm.

#### lavanto® - SHOWER TRAYS MADE OF SOLID SURFACE MATERIAL

#### DOCCA 1000-800





#### Description

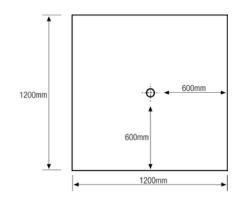
#### Article no.

 LST1000-800-H

 Frame extension up to 1095 x 895
 LST1000-800S-H

#### DOCCA 1200-1200





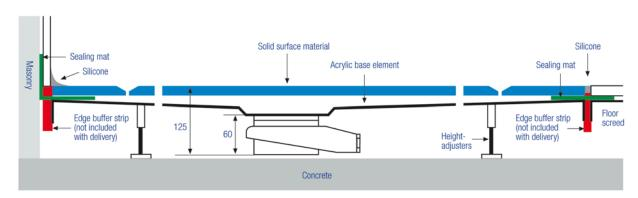
#### Description

#### Article no.

	LST1200-1200-H	
Frame extension up to 1295 x 1295	LST1200-1200S-H	

The shower trays made of the solid surface material Avonite® are available in a material thickness of 9 mm. They can be delivered in the colours F1-8256 Polaris and F1-8026 Super White. By request, the DOCCA series can be fabricated in the Avonite® colours that are only available in a thickness of 12 mm.

#### The perfect system installation








PRODUCT LIST lavanto® 2016
Accessories



#### **ACCESSORIES SINKS & BOWLS**

Product	Article no.	
Geberit Clou Drain and overflow valve	LZ11	
	LZ-AH1	
Drain system H1 with manual control for lavanto® Sinks	LZ AIII	
D : 1 D1	LZ-AD1	
Drain system D1 with pop-up waste set for lavanto® Sinks	LZ-ADT	
D : 500 : 440"	LZ25-1	
Drain fitting is 1 1/4" with sieve cover	LZZ2-1	
COMO24 Drain and overflow set for Edge Sinks® Basins	COMO24	
(single basin)		
COMO25 Drain and overflow set for Edge Sinks® Basins	COMO25	
(double basin)		
COMO28 Drain and overflow set for Edge Sinks® Basins	COM028	
(for the installation of a PRFE100 in conjunction with another Edge Sinks® Basin)		
	COMO18	
COMO18  Drain and overflow set with twist excenter	COMOTO	
(single basin)	COMO19	
COMO19 Drain and overflow set with twist excenter	COMOTY	
(double basin)		
Template set for undermount installation (cutout and groove)	LZ123-20	
ACCESSORIES SHOWER TRAYS		
Insulating tape	LSTDB	
Hainkkadinakan alua	LSTFH	
Height adjuster plus	LSTEII	
Clamp strip for bathtub frame	LSTWRKS	





# PRODUCT LIST lavanto® 2016 Colour Chart








# Solid Surface Material - AVONITE®

#### AVONITE® **SOLIDS** Acrylic Solid Surface TRANSLUCID F1-8256 Polaris F1-8026 Super White F1-8090 Snowfall F1-8066 Porcelain F1-8064 <u>Ice White</u>\* 12/9/6/3 mm 12/9/6 mm 12/3 mm <u>12</u> mm <u>12</u> mm F1-8106 <u>lvory</u> F1-8024 <u>Crème</u> F1-8010 <u>**Bone**</u> F1-8272 **Café au Lait**\* F1-8286 Cardamom\* <u>12</u> mm <u>12</u> mm <u>12</u> mm <u>12</u> mm <u>12</u> mm F1-8278 Clay\* F1-8288 **Putty**\* F1-8292 <u>Cloud</u>\* F1-8290 Plumbic\* F1-8276 **Brume**\* <u>12</u> mm <u>12</u> mm <u>12</u> mm <u>12</u> mm <u>12</u> mm F1-8258 Antique Blue\* F1-8280 <u>Smoke</u>\* F1-8260 <u>Rain</u>\* F1-8262 <u>Vino</u>\* <u>12</u> mm <u>12</u> mm <u>12</u> mm <u>12</u> mm F1-8264 <u>Crimson</u>\* F1-8268 Mango\* F1-8254 Green Apple\* F1-8252 **Orange Zest**\* F1-8284 <u>Azul</u>\* <u>12</u> mm <u>12</u> mm <u>12</u> mm <u>12</u> mm <u>12</u> mm F1-8266 **Fondant**\* F1-8282 <u>Carbon</u>\* F1-8274 Sugar Cane\* F1-8240 **Eclipse**\* <u>12</u> mm <u>12</u> mm <u>12</u> mm <u>12</u> mm

# **Solid Surface Material** – AVONITE®

#### **STRUCTURED**





F1-8206 <u>Alpine Shimmer</u> 12 mm



F1-9065 <u>Artica</u> <u>12</u> mm



F1-7810 <u>Malt</u> <u>12</u> mm



F1-9117 <u>Kokoura</u> <u>12</u> mm



F1-9137 <u>Casablanca</u> <u>12</u> mm



F1-9105 <u>Aspen</u> <u>12</u> mm



F1-9010 <u>Stormy Gray</u> <u>12</u> mm



F1-9036 <u>Sandstorm</u> <u>12</u> mm



F1-9037 <u>**High Desert**</u> <u>12</u> mm



F1-9144 **Palermo** <u>12</u> mm



F1-7830 **Bronze**\*



F1-7826 **Signal**\* <u>12</u> mm



F1-9020 **Black Lava** <u>12</u> mm



F1-9125 <u>Black Coral</u> <u>12</u> mm



F1-7820 <u>Star Shine</u> <u>12</u> mm



F1-7711 <u>Jurassic</u> <u>12</u> mm



F1-7921 **Boardwalk** <u>12</u> mm



F1-7735 **Dark Roast** 12 mm




# Solid Surface Material - AVONITE®

#### **STRUCTURED**





F1-7931 <u>Cliffside</u> 12 mm



F1-7555 <u>Icecap</u> <u>12</u> mm



F1-7502 <u>Avalanche</u> <u>12</u> mm




F1-7501 Moon Crystal 12 mm



F1-7503 Morning Tundra 12 mm



F1-7557 <u>**Hazelnut**</u> 12 mm



F1-7556 **Shark Skin** 12 mm

#### STUDIO COLLECTION





K3-8587 <u>Terra</u> <u>12</u> mm



K3-8586 <u>Luna</u> <u>12</u> mm



K3-8345 <u>Silver Pearl</u> 12 mm



K3-8344 **Charcoal** <u>Pearl</u> 12 mm



K3-8346 <u>Celestial Pearl</u> 12 mm

# **Solid Surface Material** – AVONITE®

#### STUDIO COLLECTION



Specialty Blend Solid Surface



 $\begin{array}{c} \text{K3-8480} \ \underline{\textbf{Frosted Glass}} \\ \underline{12} \ \text{mm} \end{array}$ 



K3-8455 **Antique Glass** 12 mm



K3-8465 **Sky Glass** 12 mm



K3-8560 <u>Amber Glass</u> 12 mm



K3-8420 **<u>Ruby Glass</u>** <u>12</u> mm



K3-8603 <u>Cirrus</u> 12 mm



K3-8600 <u>Sirocco</u> <u>12</u> mm



K3-8601 **Neptune** 12 mm



K3-8605 <u>Bluebell</u> 12 mm



K3-8606 <u>Irish Bell</u> 12 mm



K3-8607 **Red Currant** 12 mm



K3-8604 **Rosehip** 12 mm

#### Notes:

#### Collection

All colours are available in the specified thicknesses.

<u>The Rosskopf + Partner Collection</u> is particularly tuned to the requirements of our customers. These articles are specially marked (<u>colour name</u>) in our overview. These colours are always available in stock so that we can provide you improved production and delivery times.

Dark and matte colours show dust and dirt more easily than light and textured colours. Therefore they require more frequent cleaning.

\* These colours are more sensitive to scratches. We recommend against using these colours for heavily used surfaces.

#### **Sheet Material Dimensions**

Raw sheet material is available in the following thicknesses and dimensions:

 Snowfall/Super White:
 3 mm thickness - 2464 x 1245 mm

 Polaris/Super White:
 6 mm thickness - 3658 x 1370 mm

 9 mm thickness - 3658 x 762 mm
 12 mm thickness - 3658 x 762/1370 mm

 Ice White:
 12 mm thickness - 3658 x 1370 mm

Remaining Solids/Structured: 12 mm thickness – 3658 x 762 mm
Studio Collection: 12 mm thickness – 3048 x 914 mm

In addition to the specified sheet dimensions, all colour groups can be manufactured in custom sizes. Here you have the option of ordering any sheet thickness from 3-19 mm and panel dimensions from 762 mm to 1524 mm in width and 1829 mm to 5182 mm in length. For details about special sizes, please contact your personal representative regarding delivery times and minimum quantities.







# **Delivery Conditions**

#### **DELIVERY TIMES AND CONDITIONS FOR**

#### FORM PARTS MADE OF SOLID SURFACE MATERIAL

The production of lavanto® Form Parts commences upon receipt of orders; the shipment to be made within 3-10 business days.

Publication of this list supersedes and renders all previous Product Lists invalid. We reserve the right to correct errors and make technical amendments.

Our terms and conditions apply. You can view these on the Internet under **www.rosskopf-partner.com/agb** 

# Warranty - lavanto®

#### **Limited Warranty**

Based on the following conditions and for a period of two years, Rosskopf + Partner AG guarantees that all lavanto® products are free of defects in material and workmanship.

#### **Warranty Conditions**

The buyer is responsible for checking all goods for defects upon receipt without delay and, in any case, before further processing or assembly. Any defects are to be reported immediately. Any claims in connection with further processing or assembly procedures by the buyer or for any additional obvious defects that are not reported within 14 days of delivery cannot be considered or accepted. Defective products will be replaced immediately.

Warranty claims received by us after processing and assembly may possibly be for other causes and then attributed to lavanto® products. Additional processing and/or assembly costs, replacement costs or other costs incurred are not included in this warranty and will not be considered.

Damage caused by improper use or maintenance, in particular by ignoring the instructions for care and use of lavanto® products, is not covered by the warranty.

### Instructions for Use - lavanto®

With lavanto® you have purchased a state-of-the-art product from Rosskopf + Partner. Our lavanto® series products are made of quality materials such as solid surface material; they are very easy to maintain and extremely durable.

#### Instructions


In order for you to permanently enjoy the products from our company, please follow these instructions:

- When you pour boiling or hot liquids into a lavanto® product, please run cold water into it at the same time.
- Do not place hot pots and pans unprotected onto the surface.
- If your lavanto® product comes into contact with bleach, please do not allow it to remain longer than 5 minutes on the surface. After removing it, we recommend that you clean the surface with general purpose cleaner and then rinse it thoroughly with clean water.
- Do not use harsh chemicals on your lavanto® product and do not forcefully attempt to remove dirt or stains from the surface.
- Rinse the surface immediately with clean water when strong staining liquids (for example, coffee, tea, red wine, etc.) or corrosive chemicals (such as acids, disinfectants with high-percentage ethanol content or colouring/hair dye) come into contact with the product.
- Prevent fire (such as burning cigarettes) from contacting your lavanto<sup>®</sup> product.
- Please understand that Rosskopf + Partner AG cannot assume responsibility in the warranty for damages caused by not observing these instructions.

For more information, see www.rosskopf-partner.com



NOTES	
	_
	_
	_
	_
	_
	_
	_
	_
	_
	_
	_
	_
	_





Obermehler (1)
Competence Center
Quartz Material and Headquarters
Am Flugplatz 3
99996 Obermehler
Germany

Hennersdorf (2) Competence Center Solid Surface Material Bahnhofstraße 16 09573 Augustusburg-Hennersdorf Germany

Schlotheim (3) Center of Logistics Alltronikerstraße 99994 Schlotheim Germany



#### ROSSKOPF + PARTNER AG

**Telephone** +49 (0) 36021 9899-0 · **Telefax** +49 (0) 36021 9899-10 · **E-Mail** info@rosskopf-partner.com

#### **REVISION STATUS 04/2016**

We reserve the right to make engineering changes and will not be responsible for any errors. Previous Product Lists will no longer be valid after the release of this Product List. Photography cover: Darius Ramazani | Photography inside pages: Darius Ramazani, diephotodesigner.de, Emanuel Raab, Fotowerkstatt Österreich, Jan Bitter, Mad Goodfellow, Mangelsdorfer Architekten, Marc Wilson Photography, Mauersberger